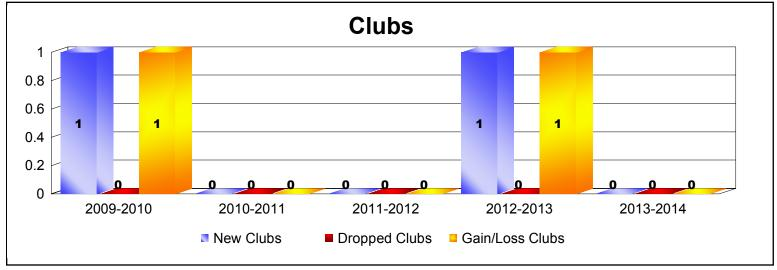
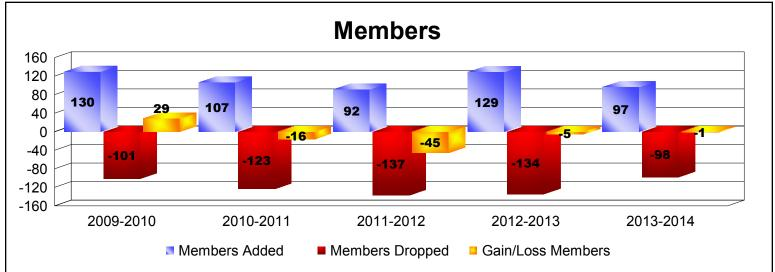
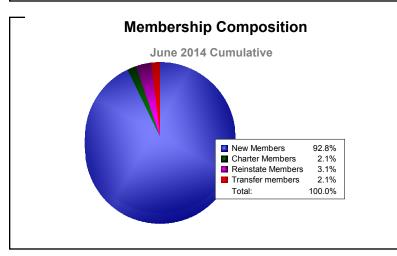
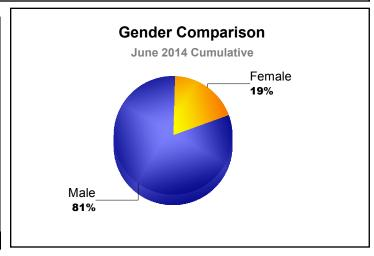
District 9 NE As of June 2014 Cumulative

Year	New Clubs	Dropped Clubs	Gain/ Loss Clubs	New Members	Charter Members	Reinstate Members	Transfer Members	Total Member Added	Total Members Dropped	Gain/ Loss Members
2009-2010	1	0	1	103	21	2	4	130	-101	29
2010-2011	0	0	0	97	0	4	6	107	-123	-16
2011-2012	0	0	0	84	0	3	5	92	-137	-45
2012-2013	1	0	1	91	32	5	1	129	-134	-5
2013-2014	0	0	0	90	2	3	2	97	-98	-1
Average	0	0	0	93	11	3	4	111	-119	-8









MBR0065 Page 1 of 1 9/2/2014 12:31:07PM